

THE BRITISH ASSOCIATION OF

UROLOGICAL SURGEONS Section of Female, Neurological & Urodynamic Urology

Analyses of procedures performed for Female Stress Urinary Incontinence between

January 1st 2014 and December 31st 2015

Copyright

It is important to remind you that, under the Copyright Designs and Patents Act 1988 (CDPA) copyright of this Report, including the charts produced in it, is owned by The British Association of Urological Surgeons Limited (BAUS). Copying or reproducing any part of this material in any other publication without seeking the prior permission of BAUS is a breach of copyright.

Please contact Mrs Sarah Fowler (E-mail: sarahfowler99@gmail.com)

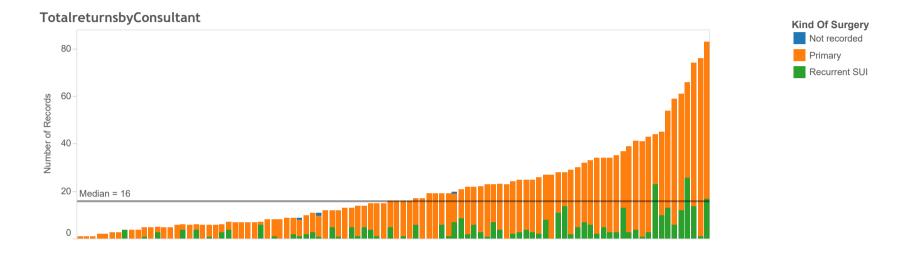
AUDIT RESULTS SUMMARY – Stress Urinary Incontinence dataset

All the data presented here are a summary of the data extracted from the web-based database on 5th April 2016 and relate to operations performed between 1st January 2014 and 31st December 2015. Once extracted the data was transferred to an AccessTM database for validation before being imported into TableauTM for generation of the analyses. The validation mainly comprised checks for duplicate and / or empty entries and invalid / inappropriate dates plus removal of a few procedures (eg bladder neck closure) not deemed appropriate for inclusion in these analyses.

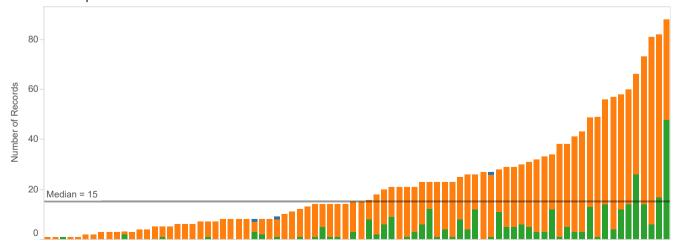
The data collection period was from 1 January 2014 to 31 December 2015.

- 1990 procedures were recorded from 98 consultants at 82 centres in the United Kingdom including 184 private patients from 37 consultants. Two of the consultants returning data are not BAUS members.
- 96% of the operations (1,793) proceeded with no reported complications. There were 72 cases (4%) in which a perioperative complication was recorded. There were no deaths.
- Of the 1,159 (58%) patients who have follow-up recorded, 1,110 (96%) had a record of whether or not there was a post operative complication. For 998 (90%) no post-operative complications occurred.
- Hospital Episode Statistics (HES) for 2014 and 2015 indicate that urologists undertook 2,681 stress urinary incontinence (SUI) procedures in England of which the BAUS audit has captured data on 69%. Gynaecologists performed 14,476 SUI procedures in England during the same period.
- Median number of cases per consultant: 16 (range 1 83)
- Median number of cases per centre: 15 (range 1 88)
- 83% (1644) of the procedures were performed for primary SUI and 17% (346) were for recurrent SUI. All data were entered by hand and there was no bulk uploading of data from other systems.

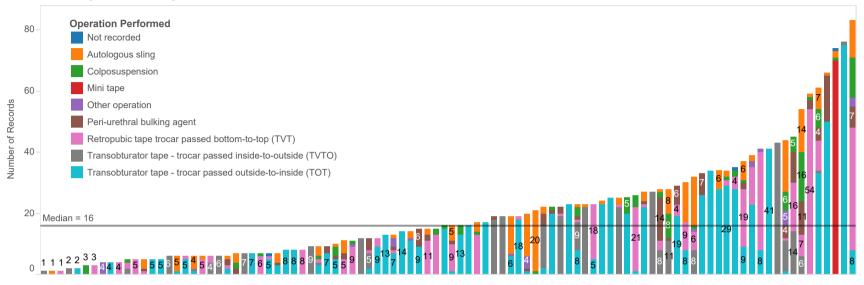
Surgery for Female Stress Urinary Incontinence performed between 01/01/2014 and 31/12/2015 1,990 procedures performed by 98 consultants at 82 sites including 184 private cases from 37 consultants



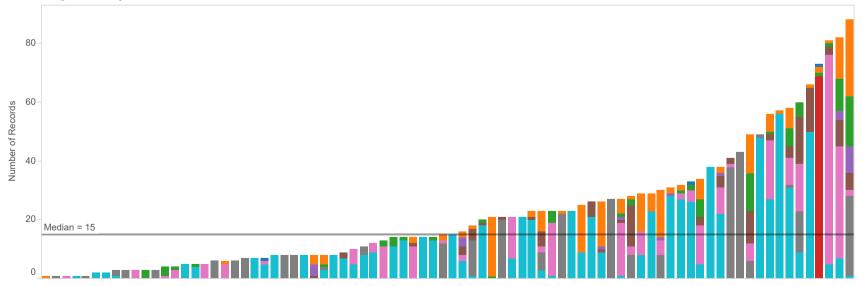
TotalreturnsperCentre



TotalreturnsbyConsultantbyProcedure



ReturnsbyCentrebyProcedure



Symptoms

Symptoms	% of Total				
Mixed urinary incontinence	18.1%		361		
Pure stress incontinence	21.2%		422		
Not recorded	60.7%				1,207
		0	500	1000	
		Number of Records			

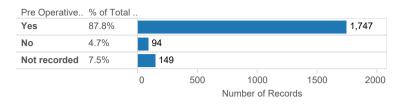
Pre-operative Urodynamics Results

Results Of Pre Operative Urodynamics	% of Total .	-			
Urodynamic stress urinary incontinence	71.4%				1,248
Urodynamic mixed urinary incontinence	18.4%		321		
Urodynamic detrusor over-activity / incontinence	0.7%	12			
Normal	1.5%	26			
Other	2.5%	43			
Not recorded	5.6%	97			
		0	500	1000	
			Number o	f Records	

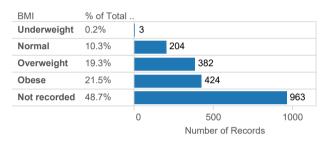
Age at Operation

Kind Of Surgery	N	Median Age	Min. Age	Max. Age
Primary	1,629	52	6	92
Recurrent SUI	344	56	21	94
Grand Total	1,973	52	6	94

Pre-operative Urodynamics



BMI



NeuropathicBladder

Neuropathic bladder	N	% of Total
Yes	22	1.1%
No	1,968	98.9%
Grand Total	1,990	100.0%

SurgeryType

	Dateofoperation						
	2014		20	15	Grand Total		
Kind Of Surgery	N	% of Total	Ν	% of Total	N	% of Total	
Primary	855	84.3%	786	80.5%	1,641	82.5%	
Recurrent SUI	156	15.4%	190	19.5%	346	17.4%	
Not recorded	3	0.3%			3	0.2%	
Grand Total	1,014	100.0%	976	100.0%	1,990	100.0%	

PreviousSurgery

What Kind Of Operation Was Performed Previously	% of Total Number of				
Таре	48.0%				166
Autologous sling	4.0%	14			
Colposuspension	15.6%		54		
Other	14.2%		49		
Peri-urethral bulking agent	15.6%		54		
Not recorded	2.6%	9			
		0	50	100	150
		Number of Records			

Operation							Kin	d Of Surg		
Operation Performed	% of Total Number of Records							Recurrent S Primary	SUI	
Transobturator tape -	19.9%		69							
trocar passed outside-to-inside (TOT)	44.0%								7:	22
Retropubic tape trocar	9.5%	33								
passed bottom-to-top (TVT)	20.5%				3	36				
Transobturator tape -	5.2%	18								
trocar passed inside-to-outside (TVTO)	17.7%				290					
Autologous sling	6.0%		98							
	31.2%		108							
Peri-urethral bulking	4.0%		66							
agent	15.3%		53							
Colposuspension	3.7%		61							
	9.8%	34								
Mini tape	3.2%	11								
	3.6%		59							
Other operation	0.4%	6								
	5.8%	20								
Not recorded	0.2%	3								
		0	100	200	300 Nun	400 nber of Reco	500 ords	600	700	800

OtherOperation

Other Operation	N	% of Total
Artificial Urinary Sphincter	13	50.0%
Autologous transobturator sling	1	3.8%
Not recorded	12	46.2%
Grand Total	26	100.0%

Peri-operative complications by surgery

	Kind Of Surgery					
	Prin	nary	Recurr	ent SUI	Grand	Total
Peri Operative Complications	Ν	% of Total	N	% of Total	Ν	% of Total
None	1,488	90.7%	303	87.6%	1,791	90.1%
Bladder perforation	15	0.9%	7	2.0%	22	1.1%
Procedure abandoned	2	0.1%			2	0.1%
Urethral perforation	1	0.1%	3	0.9%	4	0.2%
Other	32	2.0%	12	3.5%	44	2.2%
Not recorded	103	6.3%	21	6.1%	124	6.2%
Grand Total	1,641	100.0%	346	100.0%	1,987	100.0%

Unintended CISC started

	Kind Of Surgery							
	Prin	nary	Recurr	ent SUI	Grand Total			
Did The Patient Start Unintended Cisc	N	% of Total	Ν	% of Total	Ν	% of Total		
Yes	46	2.8%	16	4.6%	62	3.1%		
No	853	52.0%	191	55.2%	1,044	52.5%		
Not recorded	742	45.2%	139	40.2%	881	44.3%		
Grand Total	1,641	100.0%	346	100.0%	1,987	100.0%		

Length of Stay

Kind Of Surgery	Ν	Median LengthofStay	Min. LengthofStay	Max. LengthofStay
Primary	1,216	1	0	60
Recurrent SUI	273	1	0	42
Grand Total	1,489	1	0	60

Patients with Follow up

Fuid (group)	N	% of Total
Follow up	1,159	58.2%
No Follow-Up	831	41.8%
Grand Total	1,990	100.0%

Clavien Dindo Grade of Complications

	Kind Of Surgery					
	Primary		Recurrent SUI		Grand Total	
Clavien Dindo Grade Of Complication	N	% of Total	Ν	% of Total	N	% of Total
No complications	847	88.2%	151	76.6%	998	86.3%
Grade I	48	5.0%	16	8.1%	64	5.5%
Grade II	18	1.9%	14	7.1%	32	2.8%
Grade IIIa	2	0.2%	2	1.0%	4	0.3%
Grade IIIb	8	0.8%	1	0.5%	9	0.8%
Grade IVa			1	0.5%	1	0.1%
Not recorded	37	3.9%	12	6.1%	49	4.2%
Grand Total	960	100.0%	197	100.0%	1,157	100.0%

Patient reported Urinary tract infection

Patient Reported Complications	N	% of Total
Yes	78	6.7%
No	1,048	90.4%
Not recorded	33	2.8%
Grand Total	1,159	100.0%

Persistent Pain after Surgery Persistent Pain After Surgery % of Ν Total Yes 9 1.0% 47.8% No 432 Not recorded 51.2% 463 Grand Total 904 100.0%

Patient catheter dependent since surgery

	Kind Of Surgery					
	Primary		Recurrent SUI		Grand Total	
Is The Patient Catheter Dependent	Ν	% of Total	Ν	% of Total	Ν	% of Total
Yes	7	0.7%	7	3.6%	14	1.2%
No	154	16.0%	24	12.2%	178	15.4%
Not recorded	799	83.2%	166	84.3%	965	83.4%
Grand Total	960	100.0%	197	100.0%	1,157	100.0%

Bladder Urgency -new symptoms

Over Active Bladder Symptoms New De Novo Urgency	N	% of Total
Yes	158	13.6%
No	953	82.2%
Not recorded	48	4.1%
Grand Total	1,159	100.0%

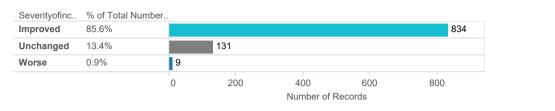
Bladder Urgency - existing sysmptoms

e Bladder Symptoms ng Urgency Change N	% of Total
186	16.0%
398	34.3%
86	7.4%
led 489	42.2%
al 1,159	100.0%
398 86 led 489	34.3° 7.4° 42.2°

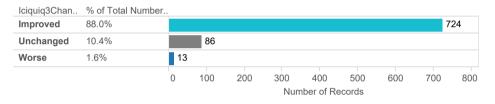
Tape extrusion

Tape Extrusion	Location Of Extrusion	N	% of Total
Yes	Vaginal	9	1.0%
	Not recorded/applicable	1	0.1%
	Total	10	1.1%
No	Not recorded/applicable	865	98.9%
	Total	865	98.9%
Grand Total		875	100.0%

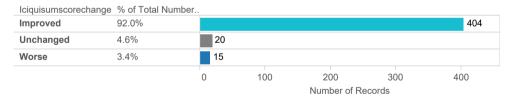
Severity of Incontinence change



ICIQ-UIQ3 change



ICIQ-UI Sum score change



Improved

Worse

Unchanged

Participating Hospital Centres 2014 and 2015

We are grateful to consultants from the following Centres / trusts who returned data for these analyses:

Addenbrooke's Hospital **Airedale Hospital** Barking, Havering & Redbridge University Hospital **Bedford Hospital Belfast City Hospital Blackpool Victoria Hospital** Borders General Hospital, Melrose **Bradford Royal Infirmary Burnley General Hospital** Castle Hill Hospital, Hull **City Hospital Birmingham** Diana, Princess of Wales Hospital, Grimsby **Doncaster Royal Infirmary** Eastbourne District General Hospital **Epsom General Hospital, Surrey** Forth Valley Royal Hospital, Larbert Freeman Hospital, Newcastle Frimley Park Hospital Gartnavel General Hospital, Glasgow **Goole & District Hospital** Guy's & Thomas's Hospital Harrogate District Hospital Huddersfield Royal Infirmary **Ipswich Hospital, Suffolk** Kingston Hospital, London Leicester General Hospital Leighton Hospital, Cheshire

Lister Hospital, Stevenage Manchester Roval Infirmary Medway Maritime Hospital, Gillingham Musgrove Park Hospital, Taunton Norfolk And Norwich University Hospital Northern General Hospital, Sheffield Northwick Park Hospital Nottingham City Hospital Peterborough City Hospital Pinderfields General Hospital, Wakefield Princess Alexandra Hospital, Harlow Princess of Wales Hospital, Bridgend Queen Alexandra Hospital, Portsmouth Queen Elizabeth Hospital, Birmingham Queen Elizabeth University Hospital, Glasgow Queen's Hospital, Burton-on-Trent Rotherham Hospital Royal Albert Edward Infirmary, Wigan Royal Berkshire Hospital, Reading **Royal Bolton Hospital** Royal Devon and Exeter Hospital Royal Free Hospital, London Roval Hallamshire Hospital, Sheffield Royal National Orthopaedic Hospital, Stanmore **Royal Preston Hospital** Royal Sussex County Hospital, Brighton Salford Royal Hospital Salisbury District Hospital

Sandwell District General Hospital, West Bromwich Scunthorpe General Hospital Southend Hospital Southmead Hospital, Bristol St James's University Hospital, Leeds St Richard's Hospital, Chichester Stepping Hill Hospital, Stockport Sunderland Royal Hospital The James Cook University Hospital, Middlesbrough The Royal Oldham Hospital University College Hospital, London University Hospital of Wales, Cardiff Walsgrave Hospital, Coventry Watford General Hospital Western General Hospital, Edinburgh Weston General Hospital, Weston-super-Mare Wexham Park Hospital, Slough Whipps Cross University Hospital, London Whiston Hospital, Prescot Withington Community Hospital, Manchester Worthing Hospital Wrexham Maelor Hospital York Hospital